Vortical Reflection and Spiraling Fermi Arcs with Weyl Metamaterials

Hua Cheng, 1,2,8 Wenlong Gao, 1,*,8 Yangang Bio, 1,3,8 Wenwei Liuo, 2 Zhancheng Li, 2 Qinghua Guo, 1 Yang Yang, 1 Oubo You, 1 Jing Feng, 3 Hongbo Sun, 3,4 Jianguo Tian, 2 Shuqi Chen, 2,† and Shuang Zhang 1,‡ 1 School of Physics & Astronomy, University of Birmingham, Birmingham B15 2TT, United Kingdom 2 The Key Laboratory of Weak Light Nonlinear Photonics, Ministry of Education, School of Physics, TEDA Institute of Applied Physics, and Renewable Energy Conversion and Storage Center, Nankai University, Tianjin 300071, China 3 State Key Lab of Integrated Optoelectronics, College of Electronic Science and Engineering, Jilin University, Changchun 130012, China 4 State Key Laboratory of Precision Measurement Technology & Instruments, Department of Precision Instrument, Tsinghua University, Beijing 100084, China

(Received 10 April 2020; accepted 7 August 2020; published 28 August 2020)

Scatterings and transport in Weyl semimetals have caught growing attention in condensed matter physics, with observables including chiral zero modes and the associated magnetoresistance and chiral magnetic effects. Measurement of electrical conductance is usually performed in these studies, which, however, cannot resolve the momentum of electrons, preventing direct observation of the phase singularities in scattering matrix associated with Weyl point. Here we experimentally demonstrate a helical phase distribution in the angle (momentum) resolved scattering matrix of electromagnetic waves in a photonic Weyl metamaterial. It further leads to spiraling Fermi arcs in an air gap sandwiched between a Weyl metamaterial and a metal plate. Benefiting from the alignment-free feature of angular vortical reflection, our findings establish a new platform in manipulating optical angular momenta with photonic Weyl systems.

DOI: 10.1103/PhysRevLett.125.093904

Weyl points are linear band crossings at discrete points in the momentum space, corresponding to three-dimensional (3D) extensions of the two-dimensional (2D) Dirac nodes, and functioning as monopoles of Berry flux with topological charges defined by the Chern numbers. In photonics, Weyl points have been realized in systems with broken inversion symmetry such as photonic crystals and metamaterials [1-10], and with broken time reversal symmetry such as magnetized plasma [11,12] and in synthetic dimensions [13,14]. As a key signature of Weyl systems, Fermi arcs that connect between the projections of Weyl points of opposite topological charges have been observed [15–17]. In phononics, the topological features of the Fermi arcs have been utilized to realize negative refractions [18]. However, the manifestation of the topological nature of Weyl points in their interaction with free space radiations remain obscure in both quantum and classical systems.

Scatterings and transport in Weyl semimetals have caught growing attention in both condensed matter and classical physics. In condensed matter systems, the chiral zero modes and the associated magnetoresistance and chiral magnetic effects underlie some highly unusual scattering and transport properties of Weyl semimetals [19–26]. It has also been proposed that Weyl semimetals may have handedness dependent Imbert-Fedorov shift within the bulk Weyl material [27]. Electrical conductance

is usually measured in the experiments, which has a contribution from both the bulk Weyl nodes and the fermi arcs [25]. However, it is generally difficult to perform momentum resolved scattering and transport studies, since the leads that transport the electrons to the Weyl semimetals, by their nature, cannot control the momentum of the input electrons. Therefore, previous attempts to associate the topology to scattering matrix mostly remain theoretical [28,29].

In this work, vortical phase profile in the momentum space is demonstrated for spin polarized electromagnetic waves reflected by a photonic Weyl system, which represents a key signature of the topological nature of the Weyl points and could lead to alignment-free phase plates for vortex beams generation. In contrast, conventional vortex beam generation relies on spatially varying phase elements, such as liquid-crystal q plates, spatial light modulators, and metasurfaces [30,31], including the Pancharatnam-Berry phase metasurfaces that utilize subwavelength anisotropic phase elements to impose additional phase on spin-flipped circular polarization states [32–35]. All the above-mentioned devices contain inhomogeneous patterns in the real space, requiring stringent alignment of the incident optical beam to the defect center of the phase profile, though an interlaced metasurface has been proposed to relax the stringent alignment to some extent [36].

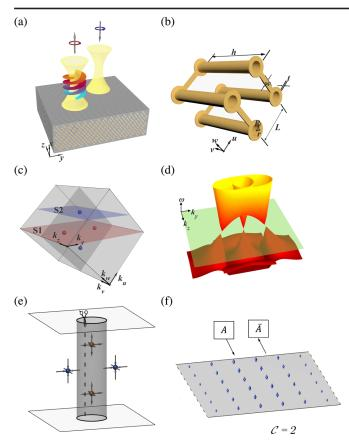


FIG. 1. Mechanism of the spiraling behavior of the vortical mirror. (a) The sketch of the vortical mirror in Weyl metamaterial. The unit cell of the metallic saddle shaped structure with L = 1.5, h = 3, R = 0.36, r = 0.2, w = 0.16, and t = 0.035 mm. Because of the topological scattering phase surrounding the Weyl points, an incident Gaussian beam can be reflected into a vortex beam. (c) Bulk Brillouin zone with four Weyl nodes and their projection on the $k_y - k_z$ plane. The top Weyl node (blue) is in the plane of S_1 and the middle two Weyl nodes (red) are in the plane of S_2 . S_1 at $k_x = 0$ and S_2 at $k_x = 0.4\pi/a_x$ are both parallel to the $k_y - k_z$ plane. (d) 2D dispersion diagram of the S_1 and S_2 plane. (e) The sketch of a simplest time reversal invariant Weyl metamaterial. (f) The effective 2D Brillouin zone by cutting the cylinder surface in three dimensions. The Chern number on the 2D Brillouin zone can be represented by the winding number in the scattering matrix linking the input state represented by "A" and the output states " \bar{A} ".

We further discover a novel type of spiraling guided mode in a hybrid waveguide system formed by the Weyl metamaterial and a metal plate, enabled by the vortical phase profile in the momentum space. These observations point to new applications of photonic Weyl systems for manipulation of the angular momenta of electromagnetic waves in both free space and guided systems.

A general sketch of the alignment free vortex beam generation by Weyl metamaterial is given in Fig. 1(a). An input beam with spin angular momentum is incident onto a periodic metamaterial at normal incidence. The reflected beam is converted to the opposite spin angular momentum

and carries an extra orbital angular momentum. Benefiting from the translational invariance nature of the Weyl metamaterial, the incident beam is not required to be aligned to a certain position on the metamaterial. We consider a photonic Weyl system consisting of four Weyl nodes—a minimum number for systems respecting time reversal symmetry. The Weyl metamaterial is constructed by stacking a metallic saddle shaped connective coil into a 3D array. The metallic inclusions are arranged in the u, v, and w directions with periodicity of $p_u = p_w = 3$ and $p_v = 4.5$ mm. The uv plane forms an angle of 45° with the interface of the metamaterial, which lie in the horizontal plane (yz plane). The metallic inclusions are embedded in a dielectric medium with dielectric constant of about 2.2. The unit cell of the metallic saddle shaped connective coil possesses D_{2d} node group symmetry [Fig. 1(b)], in which four ideal Weyl nodes exist on the transverse C_2 high symmetry line [10], as shown in Fig. 1(c). The 2D band structures of S_1 and S_2 planes [parallel to the yz plane as shown in Fig. 1(c)] are calculated and overlapped in the same plot [Fig. 1(d)]. In the yz plane, four Weyl nodes project into three points onto the surface Brillouin zone, with the one at the center possessing a topological charge of 2.

In Fig. 1(e), where the positive (negative) Weyl nodes are shown as the red (blue) spheres with arrows indicating the directions of the Berry curvatures, we define a cylindrical surface that contains only the positive Weyl points while excluding the negative ones. The integral of Berry curvatures across the surface of the cylinder, defined as the Chern number, is given by the total number of Weyl points it encloses, which is 2. Imagine we unwrap the cylinder to form an effective planar 2D Brillouin zone shown in Fig. 1(f), due to the nonzero Chern number, this is effectively a 2D Chern insulator with insulating bulk and conducting edge channels. The nontrivial topology of Chern insulator can not only be revealed by the number of surface states, but also by the scattering matrix S [37,38], whose topological index is formulated as: $W = (1/2\pi i) \int_0^{2\pi} dk (d/dk) \log \det[S(k)]$, i.e., the total winding number in 2π of the phase of the eigenvalues of the scattering matrix. It has been rigorously proven that the topological classification of the Hamiltonian and the scattering matrix are equivalent [29]. The scattering matrix method however, is more accessible for investigation in photonics with the readily available components to perform the angle-resolved measurements.

We employ a microwave reflection setup for the measurement of the angle-resolved reflection phase, as illustrated in Fig. 2(a), wherein two microwave horn antennas are used as a transmitter and a receiver, respectively. The S parameters of the four combinations of s and p polarizations are measured for varying azimuthal angle θ , corresponding to a circle of radius $k_0 \sin(\varphi)$ in the surface Brillouin zone, where φ is the incident elevation angle.

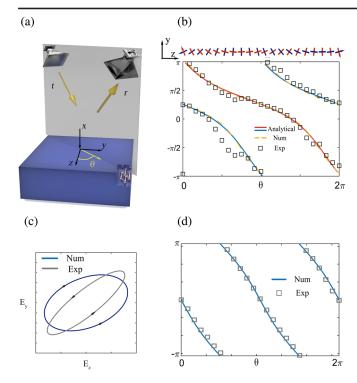


FIG. 2. Measurement of the vortical phase mirror in Weyl metamaterial. (a) The sketch of the reflection measurement setup in microwave. Letters t and r stand for the transmitter and receiver horn antennas. θ is the angle between the reflection measurement plane and the z axis. (b) Analytical, numerical, and experimental reflection phases of the Weyl metamaterial and the associated eigenpolarizations of the Jones matrix for light incident at different azimuth angles with a fixed elevation angle of 45°. Note that each eigenstate's reflection phase winds 2π , and the eigenpolarizations are linear, and wind π for a full turn of rotation. (c) Numerical and experimental results of the measured 4π phase winding of the phase mirror. (d) Phase of the reflected vortex beam.

Generally, for the quantum states located on a cylinder that has an arbitrary radius enclosing the Weyl nodes, the classification is the A class which has no symmetries in the Wigner-Dyson topological classification [37]. In such a case, the scattering matrix can be classified by integers Z. In our photonic system the scattering is characterized by the Jones matrix, a 2×2 matrix with TE and TM as the two scattering channels. The two Weyl nodes projected onto the center of surface Brillouin zone give rise to a nontrivial Jones matrix with Z=2, corresponding to sum of their topological charges, expressed as $Z = (1/2\pi) \sum_{i=1,2} \int d\phi_i(\theta)$, where ϕ_i are the phases of Jones matrix's eigenvalues. By measuring the Jones matrix for different incident azimuth angles surrounding the surface normal and retrieving the reflection phases for the two eigenpolarization states, we experimentally confirm the intriguing phase windings in reflection around the projected Weyl point, as shown by Fig. 2(b). The measured reflection phase agrees well with the analytical and numerical results even though the eigenpolarizations are slightly affected by the dissipation according to our simulations (Supplemental Material 1, [39]).

To understand the mechanism of the windings of the reflection phases in the k space within classical electromagnetic wave theory, we apply the effective medium theory to describe the Weyl metamaterial. We can derive the scattering matrix and the corresponding reflection phases as (Supplemental Material 2, [39])

$$\begin{split} \phi_1(\theta) &= \phi_2(\theta + \pi) \\ &= -i \ln \frac{(\frac{\eta_z}{\eta_d} - \frac{\eta_y \eta_d}{\eta_z^2}) \sin \theta \pm i \sqrt{(1 - \frac{\eta_y}{\eta_z})^2 \cos^2 \theta + 4 \frac{\eta_y}{\eta_z}}}{(\frac{\eta_z}{\eta_d} + \frac{\eta_y \eta_d}{\eta_z^2}) \sin \theta - i (1 + \frac{\eta_y}{\eta_z}) \cos \theta}, \end{split}$$
(1)

where $\eta_{y,z} = \sqrt{\mu_{y,z}/\varepsilon_{y,z}}$ is the impedance of the Weyl metamaterial in the y and z direction and $\eta_d = \sqrt{\mu_d/\varepsilon_d}$ the impedance of the incident medium. The corresponding eigenpolarizations are two orthogonal linear polarization states whose orientations change by π when the incident azimuth angle goes through a full turn, as shown in Fig. 2(b). If the Weyl frequency is far from the resonance, meaning $\eta_z = \eta_y$, Eq. (1) can be simplified as $\phi_1(\theta) = \phi_2(\theta + \pi) = -i \ln \{ [\eta_z + i\eta_d \tan(\theta/2)] / [\eta_z - i\eta_d + i\eta_d \tan(\theta/2)] \}$ $tan(\theta/2)$]. In an ideal case where the metamaterial and the air are impedance matched to each other, i.e., $\eta_z = \eta_v = \eta_d = 1$, Eq. (1) could be further simplified as $\phi_1 = -\theta$, $\phi_2 = -\theta - \pi$, representing two straight lines, with each one linearly winding 2π phase across a full turn of the incident azimuth angle. In this ideal case, the scattering matrix \hat{S} around the Weyl point is given by (Supplemental Material 2, [39])

$$\hat{S} = e^{-i\theta} \begin{bmatrix} \cos \theta & \sin \theta \\ \sin \theta & -\cos \theta \end{bmatrix}. \tag{2}$$

This scattering matrix operated on circularly polarized states: $|R\rangle = [1,-i]^T, |L\rangle = [1,i]^T$ give $\hat{S}|R\rangle = e^{-i2\theta}|L\rangle$ and $\hat{S}|L\rangle = |R\rangle$. Note that the right-handed circular polarization state $|R\rangle$ is converted to the opposite left-handed circular polarization state $|L\rangle$ with an extra 2θ phase, while the conversion from $|L\rangle$ to $|R\rangle$ keeps the phase unchanged. It follows that a Gaussian beam with polarization state $|R\rangle$ would be converted into a vortex beam with orbital angular momentum of 2 upon reflection (Supplemental Material 3, [39]).

For the realistic Weyl metamaterial designed here, despite the presence of impedance mismatch with air that leads to eigenstates of noncircular polarizations and a nonlinear dependence of the reflection phases over the azimuth angle (Supplemental Material 4, [39]), the same topological feature is maintained, i.e., an overall winding phase of 2π for both eigenstates [Fig. 2(b)]. Our

calculations show that for an incident beam with the right-handed elliptical polarization state described in Fig. 2(c), the Weyl metamaterial would give rise to a winding reflection phase profile given in Fig. 2(d), which fits well with the numerical simulation. The slight differences between the numerical and experimental results can be attributed to the loss in the metamaterial and the deviation of the radiation of horn antennas from a plane wave in the experiment. The details of the experimental setup for the measurement of reflections can be found in Supplemental Material [39], note 8.

Based on the vortical reflection of the scattering matrix around the Weyl points, we further observe spiraling Fermi arcs in a guided system. In the momentum space, Fermi arcs connect projections of the Weyl nodes with opposite chirality on the surfaces. The detailed "path" of each fermi arc is subject to the specific boundary configurations. It was recently theoretically demonstrated that Fermi arc surface states may give rise to a spiraling pattern in presence of descending potential barrier on the Weyl semimetal's surfaces [40,41]; however, there have been no feasible schemes to realize such potential barrier and consequently the spiraling fermi arcs. Here we demonstrate that the fermi arcs possessing arbitrary number of windings around the projected Weyl points can be realized in a photonic Weyl semimetal-waveguide hybrid system, revealing a new intriguing physical properties of photonic Weyl systems. The metamaterial-waveguide hybrid system is formed by an air layer sandwiched between a metallic ground plane and an ideal Weyl metamaterial. In such a system, the surface arc states exponentially decay into the Weyl metamaterial, while forming waveguide modes in the thin air layer between the Weyl metamaterial and the confining metallic plate. By measuring the electromagnetic field distribution inside the waveguide, we are able to visualize the Fermi arc's isofrequency contour in the momentum space through Fourier transformation, and demonstrate the windings of the Fermi arcs in the vicinity of the Weyl frequency.

Spiraling of the Fermi arcs is a direct consequence of the interplay between the nontrivial reflection phases ϕ_1, ϕ_2 [Eq. (1)] of the Jones matrix of the Weyl nodes and the waveguide dispersion. As depicted in Fig. 3(a), the roundtrip propagation phase of the air gap together with the reflection phase of the PEC boundary can be expressed as $2k_x d + \pi = 2d\sqrt{k_0^2 - k_r^2} + \pi$ (d the distance between the PEC boundary and the Weyl semimetal), which only depends on the wave vector k_x when d is fixed, as shown in Fig. 3(a). To form waveguide modes, it is required that the two reflection phases (metamaterial and PEC) and the round-trip propagation phase of the waveguide add up to $2\pi n$. For an ideal system with impedance match between the metamaterial and air, the simple reflection phase $\phi = -\theta$ and $\phi = -\theta - \pi$ leads to spiraling functions $k_r = \sqrt{k_0^2 - \{[(\theta - \pi)^2]/4d^2\}}$ and $k_r = \sqrt{k_0^2 - (\theta^2/4d^2)}$. Schematic illustration of spiral surface states with projected Weyl nodes in the k_y-k_z plane are shown in Fig. 3(b). In the realistic metamaterial the spiraling functions are slightly modified due to the nonlinear dependence of the reflection

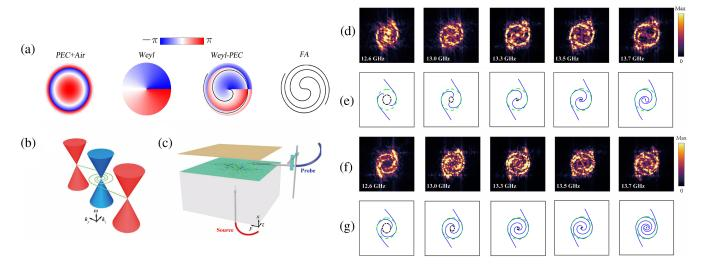


FIG. 3. Experimental observation of spiral Fermi arcs. (a) Illustration of the formation of spiraling Fermi arcs due to the reflection phase by Weyl metamaterial and the PEC. (b) Schematic illustration of spiral surface states with projected Weyl nodes in the $k_z - k_y$ plane. (c) Illustration of near-field scanning system, where the source (red) is positioned inside the sample near the center of the top surface, and the probe (blue) scans the top surface inside the waveguide. (d) and (f) Equifrequency contour measured inside the waveguide from 12.6 to 13.7 GHz, with waveguide height of 7 mm in (d) and 11.5 mm in (f). (e) and (g) Bulk (black dash-dotted) and waveguide modes (blue solid) simulated by Comsol Multiphysics, with waveguide height of 7 mm in (e) and 11.5 mm in (g). The green dashed circle indicates the air equifrequency contour. The plotted range for the panels along k_z and k_y are $[-\pi/a_i, \pi/a_i]$, i = z, y, respectively.

phase over the azimuth angle, but the main features are maintained. Note that the topological charge only determines the number of spiraling fermi arcs, while the windings of the Fermi arcs are largely controlled by the waveguide thickness. When d goes to infinity, the waveguide mode would develop into the bulk continuum of the photon states in vacuum. Polarization in the waveguide of the Fermi arcs are eigenstates of the scattering matrix of the Weyl metamaterial and shows polarization angle rotations along the spiraling Fermi arcs (Supplemental Material 5, [39]).

To experimentally observe the spiraling Fermi arcs, a microwave near-field scan system is employed to detect the spiral Fermi arcs inside the waveguide, as shown by Fig. 3(c) (For details, see Supplemental Material 6 and 7, [39]). A series of equifrequency contours between 12.6 and 13.7 GHz are measured [Fig. 3(d)] and simulated [Fig. 3(e)] at a waveguide height of 7 mm. There exist two Fermi arcs that connect to the center projection of Weyl points as expected. At all the frequencies, the measurement clearly shows counterclockwise winding of the Fermi arcs around the center Weyl projection, which match reasonably well with the simulation results in Fig. 3(e). With the increase of the frequency, there is a general trend that the Fermi arcs spin around the projected Weyl cone, which is consistent with our previous observation of helicoid surface state around photonic Weyl points [10]. In order to investigate the dependence of the windings of the spiral Fermi arcs upon the waveguide heights, further measurement and simulation are carried out for an increased waveguide height of 11.5 mm [Figs. 3(f) and 3(g)]. It is clearly observed that the increased waveguide height leads to larger windings of the Fermi arc around the Weyl point, meanwhile the Fermi arcs become more closely spaced.

To summarize, we have demonstrated the winding phase of scattering matrix around the projected Weyl points in a photonic Weyl metamaterial. With this novel effect, the photonic Weyl metamaterial is found to be a high-performance alignment-free vortex beam phase plate for incident beam of given elliptical polarization. We further designed a Weyl metamaterial-waveguide hybrid system, in which the interplay between the intriguing reflection phase profile surrounding the Weyl point and the dispersion of the waveguide mode renders twisted Fermi arcs into a spiral form. Our work reveals a promising application of the photonic Weyl metamaterials and a rare manifestation of the spiraling structure in the momentum space, which may be applied for unconventional control of wave propagation in photonic systems.

This work was financially supported by the European Research Council Consolidator Grant (Topological) and Horizon 2020 Action Project Grant No. 734578 (D-SPA). S. Z. acknowledges support from the Royal Society and Wolfson Foundation. S. C. acknowledges support

from the National Key Research and Development Program of China (Grants No. 2016YFA0301102 and No. 2017YFA0303800) and the National Natural Science Fund for Distinguished Young Scholar (11925403).

- Corresponding author.
- bhamwxg334@gmail.com
- [†]Corresponding author.
- schen@nankai.edu.cn
- *Corresponding author. s.zhang@bham.ac.uk
- §These authors contributed equally to this work.
- [1] L. Lu, Z. Wang, D. Ye, L. Ran, L. Fu, J. D. Joannopoulos, and M. Soljačić, Science 349, 622 (2015).
- [2] L. Lu, L. Fu, J. D. Joannopoulos, and M. Soljacic, Nat. Photonics 7, 294 (2013).
- [3] M. L. Chang, M. Xiao, W. J. Chen, and C. T. Chan, Phys. Rev. B 95, 125136 (2017).
- [4] W. J. Chen, M. Xiao, and C. T. Chan, Nat. Commun. 7, 13038 (2016).
- [5] F. Li, X. Huang, J. Lu, J. Ma, and Z. Liu, Nat. Phys. 14, 30 (2018).
- [6] H. He, C. Qiu, L. Ye, X. Cai, X. Fan, M. Ke, F. Zhang, and Z. Liu, Nature (London) 560, 61 (2018).
- [7] J. Noh, S. Huang, D. Leykam, Y. D. Chong, K. P. Chen, and M. C. Rechtsman, Nat. Phys. 13, 611 (2017).
- [8] Z. Yang and B. Zhang, Phys. Rev. Lett. 117, 224301 (2016).
- [9] D. Z. Rocklin, B. G. G. Chen, M. Falk, V. Vitelli, and T. C. Lubensky, Phys. Rev. Lett. 116, 135503 (2016).
- [10] B. Yang, Q. Guo, B. Tremain, R. Liu, L. E. Barr, Q. Yan, W. Gao, H. Liu, Y. Xiang, J. Chen, C. Fang, A. Hibbins, L. Lu, and S. Zhang, Science 359, 1013 (2018).
- [11] W. Gao, B. Yang, M. Lawrence, F. Fang, B. Béri, and S. Zhang, Nat. Commun. 7, 12435 (2016).
- [12] D. Wang, B. Yang, W. Gao, H. Jia, Q. Yang, X. Chen, M. Wei, C. Liu, M. Navarro-Cía, J. Han, W. Zhang, and S. Zhang, Nat. Phys. 15, 1150 (2019).
- [13] Q. Lin, M. Xiao, L. Yuan, and S. Fan, Nat. Commun. 7, 13731 (2016).
- [14] Q. Wang, M. Xiao, H. Liu, S. Zhu, and C. T. Chan, Phys. Rev. X 7, 031032 (2017).
- [15] D. S. Sanchez et al., Nature (London) 567, 500 (2019).
- [16] Z. Rao, H. Li, T. Zhang, S. Tian, C. Li, B. Fu, C. Tang, L. Wang, Z. Li, W. Fan, J. Li, Y. Huang, Z. Liu, Y. Long, C. Fang, H. Weng, Y. Shi, H. Lei, Y. Sun, T. Qian, and H. Ding, Nature (London) 567, 496 (2019).
- [17] J. Xiong, S. K. Kushwaha, T. Liang, J. W. Krizan, M. Hirschberger, W. Wang, R. J. Cava, and N. P. Ong, Science 350, 413 (2015).
- [18] X. Huang, L. Zhao, Y. Long, P. Wang, D. Chen, Z. Yang, H. Liang, M. Xue, H. Weng, Z. Fang, X. Dai, and G. Chen, Phys. Rev. X 5, 031023 (2015).
- [19] D. I. Pikulin, A. Chen, and M. Franz, Phys. Rev. X 6, 041021 (2016).
- [20] C. L. Zhang et al., Nat. Commun. 7, 10735 (2016).
- [21] Q. Li, D. E. Kharzeev, C. Zhang, Y. Huang, I. Pletikosić, A. V. Fedorov, R. D. Zhong, J. A. Schneeloch, G. D. Gu, and T. Valla, Nat. Phys. 12, 550 (2016).

- [22] M. Hirschberger, S. Kushwaha, Z. Wang, Q. Gibson, S. Liang, C. A. Belvin, B. A. Bernevig, R. J. Cava, and N. P. Ong, Nat. Mater. 15, 1161 (2016).
- [23] C. X. Liu, P. Ye, and X. L. Qi, Phys. Rev. B 87, 235306 (2013).
- [24] S. A. Parameswaran, T. Grover, D. A. Abanin, D. A. Pesin, and A. Vishwanath, Phys. Rev. X 4, 031035 (2014).
- [25] P. Baireuther, J. A. Hutasoit, J. Tworzydło, and C. W. J. Beenakker, New J. Phys. 18, 045009 (2016).
- [26] T. Liang, J. Lin, Q. Gibson, S. Kushwaha, M. Liu, W. Wang, H. Xiong, J. A. Sobota, M. Hashimoto, P. S. Kirchmann, Z. X. Shen, R. J. Cava, and N. P. Ong, Nat. Phys. 14, 451 (2018).
- [27] Q. D. Jiang, H. Jiang, H. Liu, Q. F. Sun, and X. C. Xie, Phys. Rev. Lett. 115, 156602 (2015).
- [28] B. Sbierski and P. W. Brouwer, Phys. Rev. B 89, 155311 (2014).
- [29] I. C. Fulga, F. Hassler, and A. R. Akhmerov, Phys. Rev. B 85, 165409 (2012).
- [30] N. Yu, P. Genevet, M. A. Kats, F. Aieta, J. P. Tetienne, F. Capasso, and Z. Gaburro, Science 334, 333 (2011).
- [31] S. Chen, Y. Cai, G. Li, S. Zhang, and K. W. Cheah, Laser Photonics Rev. 10, 322 (2016).
- [32] A. Niv, Y. Gorodetski, V. Kleiner, and E. Hasman, Opt. Lett. 33, 2910 (2008).

- [33] G. Li, M. Kang, S. Chen, S. Zhang, E. Y. B. Pun, K. W. Cheah, and J. Li, Nano Lett. 13, 4148 (2013).
- [34] E. Karimi, S. A. Schulz, I. De Leon, H. Qassim, J. Upham, and R. W. Boyd, Light Sci. Appl. 3, e167 (2014).
- [35] L. Huang, X. Chen, H. Mühlenbernd, G. Li, B. Bai, Q. Tan, G. Jin, T. Zentgraf, and S. Zhang, Nano Lett. 12, 5750 (2012).
- [36] E. Maguid, I. Yulevich, M. Yannai, V. Kleiner, M. L. Brongersma, and E. Hasman, Light Sci. Appl. 6, e17027 (2017).
- [37] D. Meidan, T. Micklitz, and P. W. Brouwer, Phys. Rev. B 84, 195410 (2011).
- [38] H. Wang, L. Zhou, and Y. D. Chong, Phys. Rev. B **93**, 144114 (2016).
- [39] See Supplemental Material at http://link.aps.org/supplemental/10.1103/PhysRevLett.125.093904 for detailed descriptions of the derivation of the analytical model, the winding polarizations on the Fermi arcs, the measurements of spiralling Fermi arcs, the experimental setup, and discussions of loss.
- [40] C. Fang, L. Lu, J. Liu, and L. Fu, Nat. Phys. 12, 936 (2016).
- [41] S. Li and A. V. Andreev, Phys. Rev. B **92**, 201107(R) (2015).